



Haiyan LI-LABBÉ Fund Manager

OPPORTUNITIES AND RISKS FOR CHINA AFTER ITS RECONNECTION TO THE WORLD

26th April 2023

Please refer to the KID/prospectus of the fund before making any final investment decisions



Welcome to the Carmignac's Direct Line. This meeting is being recorded and will be made available in our Pro-Space in our website. You will need to register in order to be able to access the meeting. By attending the meeting, you consent to its recording and the fact that it will be available in our Pro-Space. You have the right to access, rectify or delete your personal data. Please go to our website and access our Privacy Policy at the bottom of the page for further information on the use of personal data and the right of access.

FUNDS IN FOCUS

Conviction-driven and non-benchmak portfolios, seeking high alpha generation across the emerging market and Chinese markets

Equity - Global Emerging Markets



CARMIGNAC PORTFOLIO **EMERGENTS** Global Emerging Markets Equity fund investing in long-term trends led by sustainable themes in a rapidly changing emerging world.




Source: Carmignac, 30/12/2022 Risk Scale from the KID (Key Information Document). Risk 1 does not mean a risk-free investment. This indicator may change over time. Carmignac Portfolio refers to the sub-funds of Carmignac Portfolio SICAV, an investment company governed by Luxembourg law, which complies with the UCITS directive. SFDR: European Regulation 2019/2088 on sustainability-related disclosure requirements in the financial services sector. For more information, please see: EUR-lex. Citywire. Carmignac is rated BRONZE in the "Equity - Global Emerging Markets" category by Citywire for their rolling risk-adjusted performance, across the sector, over the period 30/06/2015 - 30/06/2015. Citywire fund manager ratings and Citywire rankings are the property of Citywire Financial Publishers Ltd ("Citywire") and © Citywire 2023. All rights reserved Carmignac China New Economy received the French label in March 2021. Carmignac Emergents obtained the French SRI label in January 2019 and the Febelfin Towards Sustainability label in March 2020 https://www.lelabelisr.fr/en/; https://www.febelfin.be/fr.



CARMIGNAC PORTFOLIO EMERGENTS

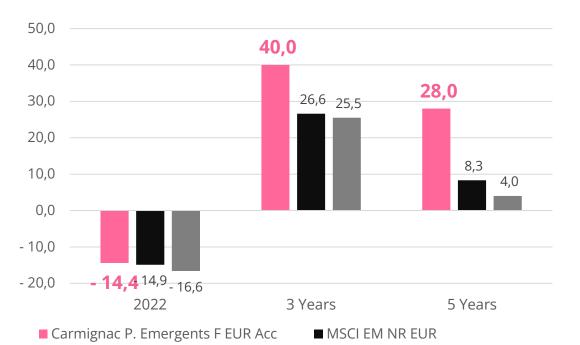






An appealing risk/ reward profile over 1Y, 3Y and 5Y, outperforming both category average and reference indicator

Carmignac Ptf Emergents performance vs MSCI EM and Morningstar category peers as end of March 31st 2023



Carmignac P. Emergents F EUR Acc Positioning in "Global EM Equity" category



Source: Carmignac, Morningstar. Funds included in the Global EM Equity category. Data as end of 31/03/2023. Carmignac P. Emergents F EUR Acc (ISIN: LU0992626480. Past performance is not necessarily indicative of future performance. The return may increase or decrease as a result of currency fluctuations. Performances are net of fees (excluding possible entrance fees charged by the distributor). Performance in euros as of 28/02/2023. Reference indicator: MSCI EM NR USD) (Reinvested net dividends rebalanced quarterly). From 01/01/2013 the equity index reference indicators are calculated net dividends reinvested. Morningstar category: Global Emerging Markets Equity. © 2023 Morningstar, Inc. All Rights Reserved. The information contained herein: is proprietary to Morningstar and/or its content providers; may not be copied or distributed; and is not warranted to be accurate, complete or timely. Neither Morningstar nor its content providers are responsible for any damages or losses arising from any use of this information. The reference to a ranking or prize, is no guarantee of the future results of the UCITS or the manager. Source and Copyright: Citywire. Haiyan Li Labbé is rated A pabyr Citywire for her risk adjusted performance over a rolling 3 year period for all funds managed by the fund manager up to 31/03/2023. Citywire Fund Manager Ratings and Citywire Rankings are copywright of Citywire Financial Publishers Ltd ("Citywire") et © Citywire 2023. All rights reserved.



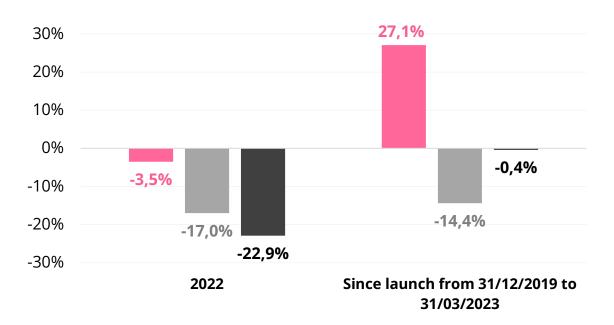
■ Global EM Equity category average




CARMIGNAC CHINA NEW ECONOMY

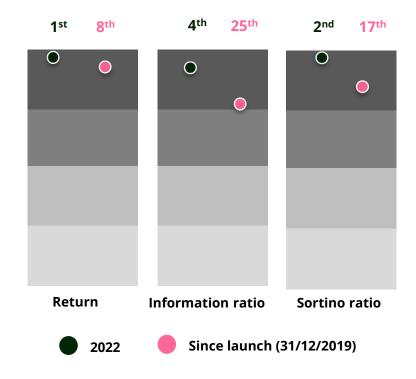
An appealing risk/ reward profile over 1Y and since launch

Carmignac China New Economy I EUR Acc performance vs. MSCI China and Morningstar category peers as of 31/03/2023





Carmignac China New Economy I EUR Acc positioning versus Morningstar category peers as of 31/03/2023

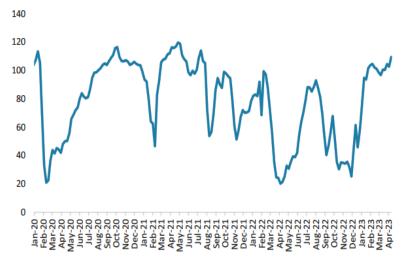


Source: Carmignac, Bloomberg Morningstar, 31/03/2023

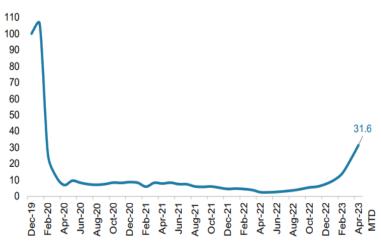
*Ref. indicator. MSCI China NR EUR. Carmignac China New Economy is a common fund in contractual form (FCP) conforming to the UCITS Directive under French law. The strategy is also available as a sub-fund of Carmignac Portfolio SICAV, an investment company under Luxembourg law, conforming to the UCITS Directive. Past performance is not necessarily indicative of future performance. The return may increase or decrease as a result of currency fluctuations. Performances are net of fees (excluding possible entrance fees charged by the distributor). Source and Copyright: Citywire. Haiyan Li Labbé is rated A pabyr Citywire for her risk adjusted performance over a rolling 3 year period for all funds managed by the fund manager up to 31/03/2023. Citywire Fund Manager Ratings and Citywire Rankings are copywright of Citywire Financial Publishers Ltd ("Citywire") et © Citywire 2023. All rights reserved.

COVID IS BEHIND

Weekly operated domestic flights (Indexed, base 100: last week of 2018)



China International Passenger Flights (Indexed, base 100: December 2019)



Gathering of the elderly in Fuyang City



Source: Carmignac, Variflight, Morgan Stanley Research, April 2023



RECOVERY DRIVEN BY LOCAL CONSUMPTION

Song Hotpot of Jiumaojiu in a Guangzhou mall at 15h30



Huawei & Changan's AVATR car



Source: Carmignac, 2023



URBANISATION DID NOT STOP DURING COVID

Images from Zhejiang province, the « common prosperity » test province, with impressive results





Source: Carmignac, 2023



MAJOR SOCIETAL CHANGES

MAJOR IMPROVEMENTS DESPITE COVID

- Improvement in urbanization and digitalization despite three years of Covid
- Better distribution of wealth in the cities and rural areas which have seen their infrastructure improved and greater access to social security and pension funds
- A greater awareness of environmental protection

A CLEANER CHINA



A MORE URBAN CHINA



A DIGITAL CHINA



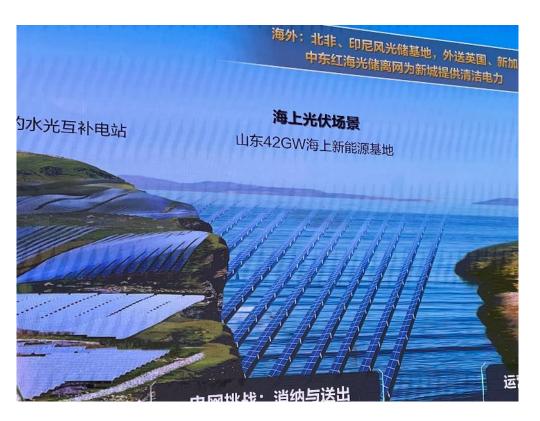
Source: Carmignac, March 2023



A CLEANER CHINA, LEADING IN RENEWABLE DEVELOPMENT







Source: Carmignac, 2023



POLITICS

NATIONAL PARTY CONGRESS CONCLUSIONS

- In his first speeches, China's new Premier Li Qiang adopted a probusiness stance and reiterated support for private companies
- We see more pragmatism in policy implementation by local governments



INSTITUTIONAL REFORMS

NPC has set up several centralised supervision bureau : Science and Technology Bureau, Financial Supervision Bureau, National Data Bureau

- More coordination
- Increase in supervision efficiency
- But also possibly government intervention

SOE REFORM

Hype in the current market. Significant dividend pay out increase is positive for investors but hard to say whether there will be real reforms such as operating efficiency increase

Source: Carmignac, March 2023



RISKS TO MONITOR



GEOPOLITICAL TENSIONS

US-China will remain great rivals.

Decoupling looks structural and negative for China.



PROPERTY MARKET

Property investments would be likely down in 2023.

Tier cities which account for 50-60% of construction activity have very high inventories and low demand.



AGEING POPULATION

No visible solution for China's demographic pressure.


"3 children" policy is not working so far. Low willingness of having more than 1 child. Living and education cost remains high.

Source: Carmignac, Bloomberg, CICC, BoAML Research, March 2023



4 KEY INVESTMENT THEMES WE FAVOR IN CHINA

INDUSTRIAL AND TECH INNOVATION



2

HEALTHCARE



3

ECOLOGICAL TRANSITION





CONSUMPTION UPGRADE



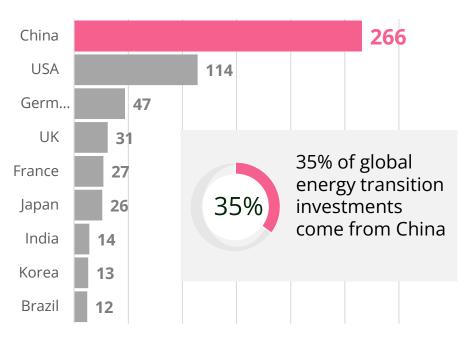
Source: Carmignac, 30/12/2022



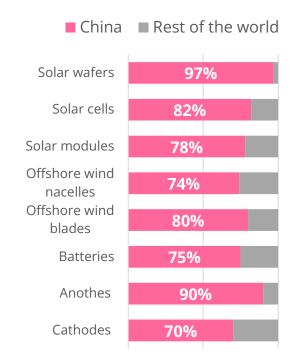
THE CASE FOR ECOLOGICAL TRANSITION

*

Energy transition investments by country in 2021 (bn USD)



Share of global manufacturing capacity by technology in 2021



ECOLOGICAL TRANSITION









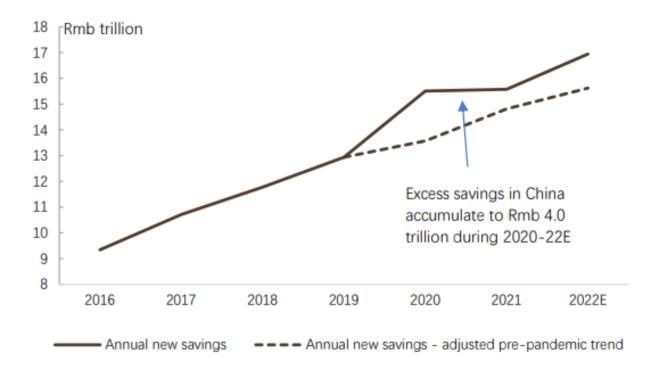
Source: Bloomberg, IAE, BNEF, New Energy Outlook, December 2022. For illustration purposes. The trademarks and logos do not imply any affiliation or endorsement. Carmignac's portfolios are subject to change at any time



THE CASE FOR CONSUMPTION

Record high savings that should support domestic Chinese consumption

Annual new savings in China



Source: Wind, BoAML, China, National Bureau of Statistics, UBS, 30/12/ 2022
The trademarks and logos do not imply any affiliation or endorsement. Carmignac's portfolios are subject to change at any time



CONSUMPTION UPGRADE

Focus on consumption through domestic actors









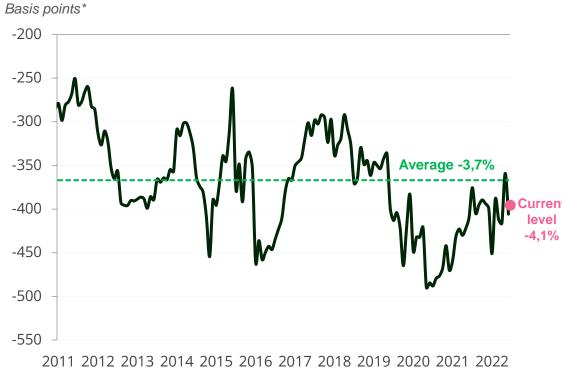


ATTRACTIVE VALUATIONS AND HISTORICALLY LOW GLOBAL POSITIONING

12-month forward P/E ratio of MSCI China vs MSCI World



China allocation in global active funds



*basis points— 0,01% Sources: MSCI, Facset, EPFR, Goldman Sachs Investment Research 15/03/2023

CHINESE COMPANIES DOING SHARE BUYBACKS

Top Chinese positions of Carmignac China New Economy & Carmignac Portfolio Emergents

Company	Share buybacks programs
JD.COM	USD 2 bn
O 贝壳 BEIKE	USD 800 m
满帮 Full Truck Alliance	USD 500 m
DAQO NEW ENERGY	USD 700 m
NEW ORIENTAL	USD 400 m
Alibaba Group	USD 40 bn

Source: Bloomberg, company data, 31/03/2023 For illustration purposes. The trademarks and logos do not imply any affiliation or endorsement. Carmignac's portfolios are subject to change at any time



AN ACTIVE AND NON-BENCHMARKED APPROACH

Illustrated by the top 10 holdings of Carmignac China New Economy as of 31/03/2023

Top 10 Carmignac China New Economy

Top 10	Weight in the Fund	Weight Ref. indicator*
MINISO GROUP	8,1%	0,1 %
CHINDATA GROUP ADR	7,0%	0,0 %
MEITUAN	5,2%	4,2 %
DAQO NEW ENERGY	4,8%	0,1%
JIUMAOJIU	4,1%	0,1 %
ANTA SPORTS	3,9%	0,8 %
COUNTRY GARDEN	3,7%	0,2 %
CHINA EDUCATION GROUP	3,6%	0,0 %
ALIBABA	3,5%	8,9 %
HELENS INTERNATIONAL	3,4%	0,0 %

Top 10 MSCI China

Top 10	Weight
TENCENT	12,2 %
ALIBABA	8,9 %
MEITUAN	4,2 %
JD.COM	2,8 %
CHINA CONSTRUCTION BANK	2,8 %
PING AN INSURANCE	1,9 %
BAIDU	1,8 %
NETEASE	1,7 %
ICBC	1,5 %
BYD	1,4 %

Source: Carmignac, 13/03/2023


Reference Indicator: MSCI Daily TR Net China USD (net dividends reinvested)

Carmignac's portfolios are subject to change at any time

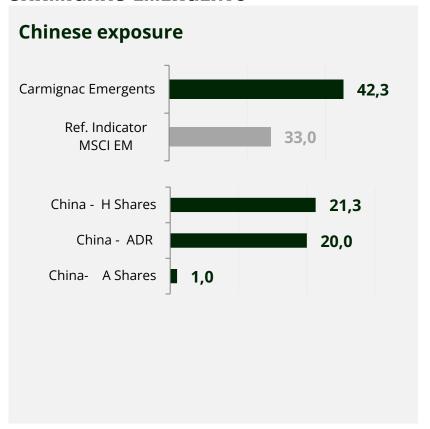


POSITIONNING AS OF 31/03/2023

CARMIGNAC CHINA NEW ECONOMY



CARMIGNAC EMERGENTS



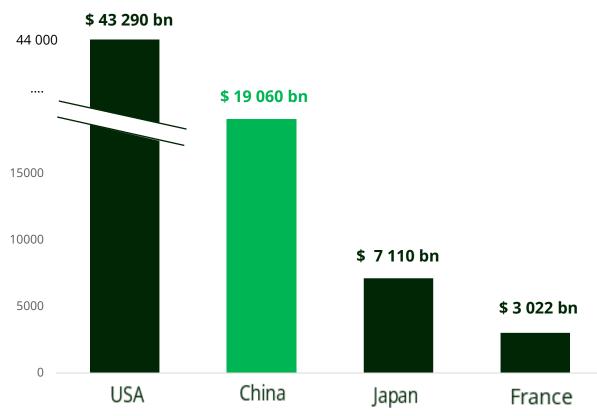
Source : Carmignac, 31/03/2023 For illustrative purposes. Carmignac's portfolios are subject to change at any time





CHINA: A MARKET THAT CANNOT BE IGNORED

Market capitalization (\$Bn)



CARMIGNAC CHINA NEW ECONOMY INVESTMENT UNIVERSE

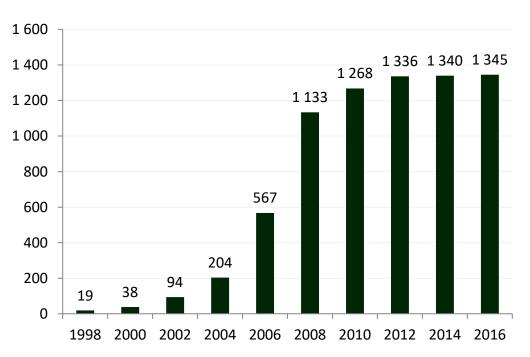


Source: Bloomberg, CICC, Carmignac, 30/09/2022



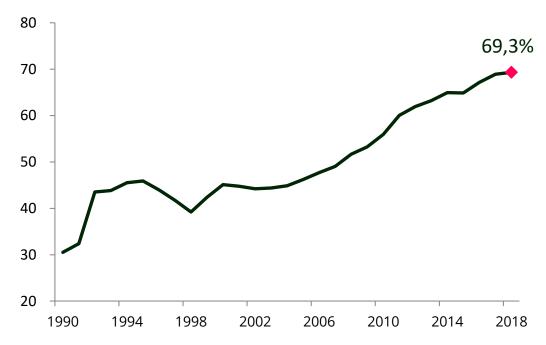
MAJOR SOCIAL REFORMS: STRONG IMPACT ON CONSUMPTION

Population covered by basic health insurance (millions)



Chinese urban workers basic pension insurance coverage ratio (%)

900 million people have a pension coverage in China currently

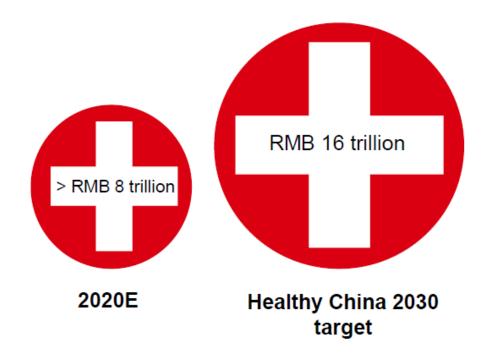


Source:
Left: Bloomberg, IMF, World Bank data, 31/12/2020
Right: Ministry of Human Resources and Social Security of the People's Republic of China, CICC, Bloomberg, CICC 31/12/2018

THE CASE OF HEALTHCARE

"Healthy China 2030" Plan targets to grow health services market to 16 trillion RMB

Size of health services market











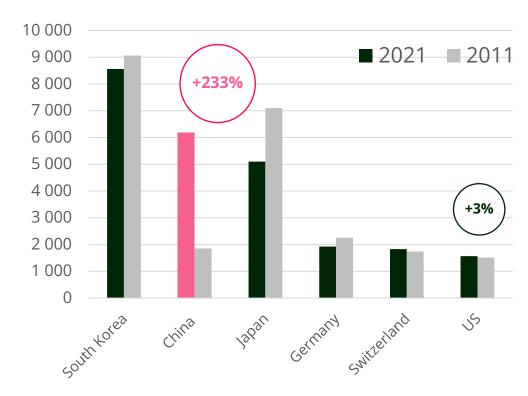
Source: HSBC Reaseach, China National Bureau of Statistics, BoAML, China, National Bureau of Statistics, UBS, 30/12/ 2022 The trademarks and logos do not imply any affiliation or endorsement.



THE CASE OF TECH INNOVATION

China at the forefront of Tech Revolution

Patent applications per USD 100 billion GDP



Sources: Bloomberg, WIPO Statistics Database and World Bank, August 2022 The trademarks and logos do not imply any affiliation or endorsement.











KEY INFORMATION FOR INVESTORS

Stategy ID card

Fund manager Haiyan LI-LABBE

Asset class Equity

Investment universe Greather China (A shares, H shares, ADR, GDR)

Market cap All capitalisations

Investment Theme Chinese New Economy

YES

Integration of ESG

criteria

SRI caracteristics YES – Article 8 according to EU - SFDR

Ref. Indicator MSCI China Index (USD) dividends reinvested

reconverted into EUR (NDEUCHF)

Currency available

Equity exposure

Nombre de position

Morningstar Category

Risk measure

EUR; USD non hedged

Long-Only, 60% minimum

40-50; Ratio 5%; 10%; 40%

Greater China Equity

VaR (relative)

2 available instruments to invest

Carmignac China New Economy - French FCP - FIA

Class	ISIN	Dividend policy	Currency	Type of investors	Minimum initial and subsequent subscription
F EUR Acc	FR0014002E46	Accumulation	EUR	All investors	EUR 1 000 000
I EUR Acc	FR0013467024	Accumulation	EUR	All investors	EUR 5 000 000

Carmignac Portfolio China New Economy - Luxembourg Sicav

Class	ISIN	Dividend policy	Curren cy	Type of investors	Minimum initial and subsequent subscription
A EUR Acc	LU2295992320	Accumulation	EUR	All investors	None
F EUR Acc	LU2295992676	Accumulation	EUR	All investors	None
A USD Acc	LU2427321034	Accumulation	USD	Authorised investors*	None
F USD Acc	LU2427321117	Accumulation	USD	Authorised investors*	None

Source: Carmignac, 2023

^{*} Accessible to (i) Institutional investors investing on a proprietary basis, (ii) Funds of funds, (iii) Product structures that purchase the Shares directly, or on behalf of an end investor, and apply a fee to such investor at the product level, (iv) Financial intermediaries which, according to regulatory requirements or individual fee arrangements with their clients, are not allowed to accept and keep any inducements and (v) Carmignac Group. With respect to institutional investors incorporated in the European Union, institutional investor means Eligible Counterparty/Professional Investor per se as defined by MIFID 2.



MAIN RISKS OF CARMIGNAC CHINA NEW ECONOMY I EUR ACC – FCP FIA

EQUITY

The Fund may be affected by stock price variations, the scale of which is dependent on external factors, stock trading volumes or market capitalization.

EMERGING MARKETS

Operating conditions and supervision in "emerging" markets may deviate from the standards prevailing on the large international exchanges and have an impact on prices of listed instruments in which the Fund may invest.

CURRENCY

Currency risk is linked to exposure to a currency other than the Fund's valuation currency, either through direct investment or the use of forward financial instruments.

DISCRETIONARY MANAGEMENT

Anticipations of financial market changes made by the Management Company have a direct effect on the Fund's performance, which depends on the stocks selected.

The Fund presents a risk of loss of capital





For the I EUR Acc share class, ISIN FR0013467024 Risk Scale from the KID (Key-Information Document). Risk 1 does not mean a risk-free investment. This indicator may change over time. **Reference Indicator: Source: Carmignac, 31/12/2022.



PERFORMANCE OF CARMIGNAC CHINA NEW ECONOMY I EUR ACC - FCP FIA

Calender performances

	Carmignac China New Economy I EUR acc*	Ref Indicator**
2020	+93,4%	+18,8%
2021	-29,3%	-15,8%
2022	-3,5%	-16,8%

Annualized Returns

Annualised performances	Since launch
Fund I EUR acc	+13.0%
Ref. Indicator*	-2,9%

Composition of costs

One-off costs upon entry or exit		
Entry costs	4,0 % of the amount you pay in when entering this investment. This is the most you will be charged. The person selling you the product will inform you of the actual charge.	
Exit costs We do not charge an exit fee for this product, but the person selling you the product may do so.		

Ongoing costs taken each year

Management fees and other administrative or operating costs	2,0% of the value of your investment per year. This estimate is based on actual costs over the past year.
Transaction costs	0,5% of the value of your investment per year. This is an estimate of the costs incurred when we buy and sell the investments underlying the product. The actual amount varies depending on the quantity we buy and sell.

Incidental costs taken under specific conditions

Performance fees

20,00% of the outperformance once performance since the start of the year exceeds that of the reference indicator and if no past underperformance still needs to be offset. The actual amount will vary depending on how well your investment performs. The aggregated cost estimation above includes the average over the last 5 years, or since the product creation if it is less than 5 years.

For the I EUR Acc share class, ISIN FR0013467024

^{**}Reference Indicator: MSCI Daily TR Net China USD. Source: Carmignac, 31/12/2022. Fund was launched on December 31st 2019.



MAIN RISKS OF THE FUND CARMIGNAC PORTFOLIO EMERGENTS F EUR ACC

EQUITY

The Fund may be affected by stock price variations, the scale of which is dependent on external factors, stock trading volumes or market capitalization.

EMERGING MARKETS

Operating conditions and supervision in "emerging" markets may deviate from the standards prevailing on the large international exchanges and have an impact on prices of listed instruments in which the Fund may invest.

CURRENCY

Currency risk is linked to exposure to a currency other than the Fund's valuation currency, either through direct investment or the use of forward financial instruments.

DISCRETIONARY MANAGEMENT

Anticipations of financial market changes made by the Management Company have a direct effect on the Fund's performance, which depends on the stocks selected.

The Fund presents a risk of loss of capital





Risk Scale from the KID (Key Information Document). Risk 1 does not mean a risk-free investment. This indicator may change over time. Carmignac P. Emergents F EUR Acc (ISIN: LU0992626480). Source: Carmignac, 31/12/2022



PERFORMANCE CARMIGNAC P. EMERGENTS F EUR ACC

Calendar Return (%)

End date	Fund F EUR Acc	Ref. indicator
31/12/2014	6,45	11,38
31/12/2015	3,92	-5,22
30/12/2016	1,73	14,51
29/12/2017	19,76	20,59
31/12/2018	-18,22	-10,26
31/12/2019	25,53	20,60
31/12/2020	44,91	8,54
31/12/2021	-10,29	4,86
30/12/2022	-14,35	-14,85

Annualized Returns (%)

Annualised performances	3 Y	5 Y
Fund F EUR acc	+3.7	+2.7
Ref. Indicator*	-1.0	+0.9

Composition of costs

One-off costs upon entry or exi		
Entry costs	4,0 % of the amount you pay in when entering this investment. This is the most you will be charged. The person selling you the product will inform you of the actual charge.	
Exit costs	We do not charge an exit fee for this product, but the person selling you the product may do so.	
Ongoing costs taken each year		
Management fees and other administrative or operating costs	1,3% of the value of your investment per year. This estimate is based on actual costs over the past year.	
Transaction costs	0,4% of the value of your investment per year. This is an estimate of the costs incurred when we buy and sell the investments underlying the product. The actual amount varies depending on the quantity we buy and sell.	
Incidental costs taken under sp	ecific conditions	
Performance fees	1,2% The actual amount will vary depending on how well your investment performs. The aggregated cost estimation above includes the average over the last 5 years, or since the product creation if it is less than 5 years.	

Carmignac P. Emergents F EUR acc share class was launched on 15/11/2013

*Source: Carmignac as of 30/12/2022

Carmignac P. Emergents F EUR Acc (ISIN: LU0992626480). Reference indicator: MSCI EM NR USD. Daily returns in EUR as of 31/12/2022. Past performance is not necessarily indicative of future performance. The return may increase or decrease as a result of currency fluctuations. Risk Scale from the KIID (Key Investor Information Document). Risk 1 does not mean a risk-free investment. This indicator may change over time.



DISCLAIMER

This is a marketing communication. This document is intended for professional clients.

This material may not be reproduced, in whole or in part, without prior authorisation from the Management Company. This material does not constitute a subscription offer, nor does it constitute investment advice. This material is not intended to provide, and should not be relied on for, accounting, legal or tax advice. This material has been provided to you for informational purposes only and may not be relied upon by you in evaluating the merits of investing in any securities or interests referred to herein or for any other purposes. The information contained in this material may be partial information and may be modified without prior notice. They are expressed as of the date of writing and are derived from proprietary and non-proprietary sources deemed by Carmignac to be reliable, are not necessarily all-inclusive and are not guaranteed as to accuracy. As such, no warranty of accuracy or reliability is given and no responsibility arising in any other way for errors and omissions (including responsibility to any person by reason of negligence) is accepted by Carmignac, its officers,

Past performance is not necessarily indicative of future performance. Performances are net of fees (excluding possible entrance fees charged by the distributor).

The return may increase or decrease as a result of currency fluctuations, for the shares which are not currency-hedged.

Reference to certain securities and financial instruments is for illustrative purposes to highlight stocks that are or have been included in the portfolios of funds in the Carmignac range. This is not intended to promote direct investment in those instruments, nor does it constitute investment advice. The Management Company is not subject to prohibition on trading in these instruments prior to issuing any communication. The portfolios of Carmignac funds may change without previous notice.

The reference to a ranking or prize, is no guarantee of the future results of the UCIS or the manager.

Risk Scale from the KID (Key Information Document). Risk 1 does not mean a risk-free investment. This indicator may change over time.

The recommended investment horizon is a minimum and not a recommendation to sell at the end of that period.

Morningstar Rating™: © 2022 Morningstar, Inc. All Rights Reserved. The information contained herein: is proprietary to Morningstar and/or its content providers; may not be copied or distributed; and is not warranted to be accurate, complete or timely. Neither Morningstar nor its content providers are responsible for any damages or losses arising from any use of this information.

Access to the Funds may be subject to restrictions regarding certain persons or countries. This material is not directed to any person in any jurisdiction where (by reason of that person's nationality, residence or otherwise) the material or availability of this material is prohibited. Persons in respect of whom such prohibitions apply must not access this material. Taxation depends on the situation of the individual. The Funds are not registered for retail distribution in Asia, in Japan, in North America, nor are they registered in South America. Carmignac Funds are registered in Singapore as restricted foreign scheme (for professional clients only). The Funds have not been registered under the US Securities Act of 1933. The Funds may not be offered or sold, directly or indirectly, for the benefit or on behalf of a «U.S. person», according to the definition of the US Regulation S and FATCA. Company. The risks, fees and ongoing charges are described in the KID (Key Information Material). The KID must be made available to the subscriber prior to subscriber must read the KID. Investors may lose some or all their capital, as the capital in the funds are not guaranteed. The Funds present a risk of loss of capital.

The Funds' prospectus, KIDs, NAV and annual reports are available at www.carmignac.com, or upon request to the Management. Investors have access to a summary of their rights in French, English, German, Dutch,

Spanish, Italian at section 6 of "regulatory information page" on the following link: https://www.carmignac.com/en_US

Carmignac Portfolio refers to the sub-funds of Carmignac Portfolio SICAV, an investment company under Luxembourg law, conforming to the UCITS Directive. The French investment funds (fonds communs de placement or FCP) are common funds in contractual form conforming to the UCITS or AIFM Directive under French law. The Management Company can cease promotion in your country anytime.

UK: This document was prepared by Carmignac Gestion and/or Carmignac Gestion Luxembourg and is being distributed in the UK by Carmignac Gestion Luxembourg UK Branch (Registered in England and Wales with

number FC031103, CSSF agreement of 10/06/2013). In Switzerland: the prospectus, KIDs and annual report are available at www.carmignac.ch, or through our representative in Switzerland, CACEIS (Switzerland), S.A., Route de Signy 35, CH-1260 Nyon. The paying agent is

CACEIS Bank, Paris, succursale de Nyon/Suisse, Route de Signy 35, 1260 Nyon.

Copyright: The data published in this presentation are the exclusive property of their owners, as mentioned on each page.

CARMIGNAC GESTION - 24, place Vendôme - F-75001 Paris - Tél : (+33) 01 42 86 53 35.

Investment management company approved by the AMF -Public limited company with share capital of € 15,000,000 - RCS Paris B 349 501 676.

CARMIGNAC GESTION Luxembourg - City Link - 7, rue de la Chapelle - L-1325 Luxembourg - Tel : (+352) 46 70 60 1. Subsidiary of Carmignac Gestion. Investment fund management company approved by the CSSF. Public limited company with share capital of € 23,000,000 - RC Luxembourg B 67 549.

